

If driving, use the following address in your GPS for the parking structure. $615\ N$ 2nd Street, Milwaukee, WI 53203

Use the west side of the parking structure and enter The Avenue at the northwest entrance door. Take the elevator or stairs to the second floor. Once you reach the second floor main walkway turn left. Then follow the directions at step 6. Amanda will be stationed at this door to let you past the door in step 6.

If walking outside, use the following address in your GPS for The Avenue. 630 N 2nd Street, Milwaukee, WI 53203.

Then follow the directions at step 3. Amanda will be stationed at this door to let you past the door in step 6.

After entering the building from N. 2nd Street, proceed down the corridor to the stairs or the

elevator.




5a (stairs)

If taking the stairs, proceed up the stairs and veer to the right, entering the Amenity Alley hallway/ walkway.



5b (stairs)

Proceed down the Amenity Alley until you see the doors for the Arcade Offices.



5a (elevator)

If taking the elevator, proceed to the end of the hallway and take the elevator to the SECOND floor.



5b (elevator)

When exiting the elevator, turn towards Amenity Alley and turn left to the Arcade Offices.

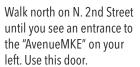


At the Arcade Offices, dial "02" on the

wall panel to be buzzed through the doors.











Proceed straight down the corridor and turn right towards the


view in No. 11, below.



Turn right at the large large column and proceed down the walkway.



Walk to the end of the corridor and turn to the left, zigzagging through the corners.





Take the elevator to the THIRD floor and exit to the view below, turning to your left.



(View when leaving elevator.)
Walking toward the windows, veer to your left and proceed to the steps shown in step 13, below.



Go up the stairs and turn to your left.



